3 Waters pressure and how innovation can help

Prepared by Noel Roberts, Technical Manager

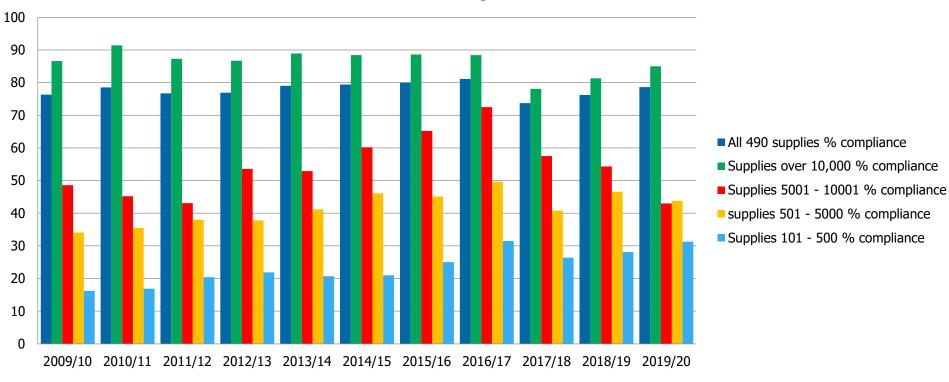
30 June 2021



If the water is healthy, the land is healthy, the people are healthy

Drinking Water Compliance

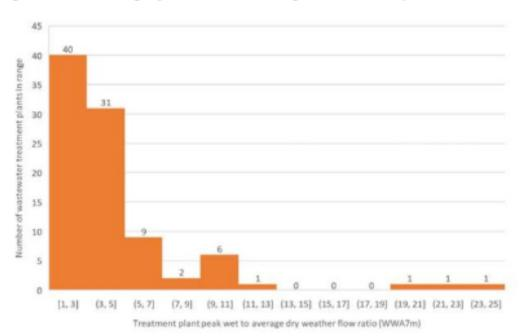
National Compliance trend



7.3 Inflow and infiltration

Inflow and infiltration (I&I) are mechanisms by which stormwater and groundwater make their way into the wastewater network, commonly caused by cross connections or damaged pipes. High volumes of I&I put additional load on wastewater treatment plants, which can result in wastewater overflows to the environment in wet weather. Inflow and infiltration volumes also provide an indicator of the condition of pipelines. Peak wet to average dry weather flow ratios entering wastewater treatment plants serve as a proxy for inflow and infiltration into wastewater systems. The reported values entering wastewater treatment plants are shown in Figure 42.

Figure 42: Peak wet to average dry weather flow rations entering wastewater treatment plants

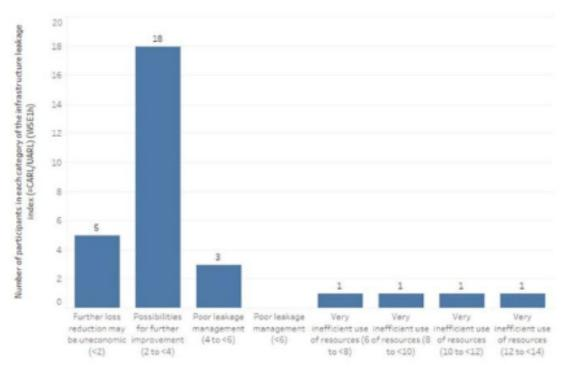


7.4 Water loss

In the 2020 fiscal year, participants lost 116 million cubic meters of water through their water supply systems, equivalent to over 47,000 Olympic-sized swimming pools. This constituted 21% of the 549 million cubic meters⁹ of water supplied to systems with known water loss.

International experts recommend the Infrastructure Leakage Index (ILI) is used to compare water losses across different systems. ILI is determined by dividing current annual real water loss levels (CARL) by unavoidable annual real losses (UARL). The number of participants achieving each of the ILI performance bands contained in Water New Zealand's Water Loss Guidelines (Lambert & Taylor, 2010) is shown in Figure 43.

Figure 43: Water loss performance summary using the Infrastructure Leakage Index



Stormwater

- Metadata
- Floodable floors
- Rainfall and runoff guide

Pipe Guidance Material

There's a plethora of guides for managing pipelines. So many, that we thought the guides deserved a guide themselves. Here is a summary of documents in use you can access at:

www.waternz.org.nz/PipeGuidance






Provides an overarching framework for asset management. It is not pipeline specific but is the widely employed approach for managing pipelines.



New Zealand Gravity Pipe Inspection Manual, Edition 4



Wastewater Renewals



Technical Resilience of Three Waters Network:

2019



National Asbestos Cement Pressure Pipe



The manual provides a basis for undertaking inspections and condition assessments of gravity pipelines for asset management and renewal planning. Preliminary condition grades are aligned with the IIMM.



2018

assessments and interventions specific to gravity pipelines.

A process to assist renewals A guide for assessing and planning of gravity wastewater developing strategies to improve pipelines. The output from this network resilience, inform process is a works programme pre-event planning and with forecasts of budgets, level post-event emergency support of service predictions, risk and and recovery. Resilience resilience profiles and assessments can be fed into an monitoring and condition overall asset management assessment programmes. The process as outlined in the IIMM. framework supports the IIMM by defining performance





A guide and supporting calculator to assess the condition and likely remaining life of Asbestos Cement (AC) pressure pipelines. The manual also addresses health and safety aspects of handling of AC pipes.



Other Challenges

- WICS \$120b \$185b in the next 30 years
- > 87,000 km of 3 waters pipes
- 224 Wastewater Treatment plants
- 349 Drinking Water Plants
- Hydrogen sulfide corroding concrete pipes
- Climate change impacts
- Wastewater high green house gas emissions
- Condition assessment of underground assets
- PFAS, emerging chemicals of concern
- microplastics

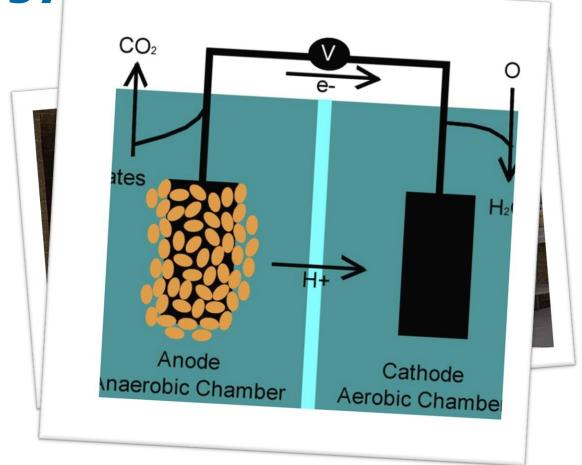


Technology and Innovation





Technology and Innovation





Technology and Innovation CO_2 Anode Cathode Anaerobic Chamber Aerobic Chambel



Technology and Innovation CO_2 Cathode naerobic Chamber Aerobic Chambel



"METHANE CRACKING" TO UNLOCK HYDROGEN + GRAPHITE FROM OZ WASTEWATER

Three-year deal signed with Hazer Group The Western Australian Government has given its support for a country-first project that

will see renewable hydrogen and graphite produced from wastewater.

Utility Water Corporation and ASX-listed technology development company, Hazer

Group, signed a three-year deal to produce hydrogen and graphite from the Woodman Point wastewater treatment plant in Muster.

A target has been set to produce 100 tonnes of fuel-grade hydrogen and 380 tonnes of graphite a year.



Dutch plant to recover cellulose from used toilet



A target has been set to produce 100 tonnes of fuel-grade hydrographite a year.



Dutch plant +- - - ACKING" TO



ed toilet





NEW ZEALAND

Questions ??

Noel.Roberts@waternz.org.nz

